Trendlines Beat Headlines

Trending Report

Data Ending: 2023.03.10



SECURITIES

Broker-Dealer & RIA Member FINRA/SIPC **FORMULAS**

Formulaic Trending Asset Management **EXCHANGE**

Turnkey Asset Management Program **INSURANCE SERVICES**

Insurance & Annuity
Distribution

ADVISOR ADVANCEMENT

Consulting, Technology & Multimedia Marketing

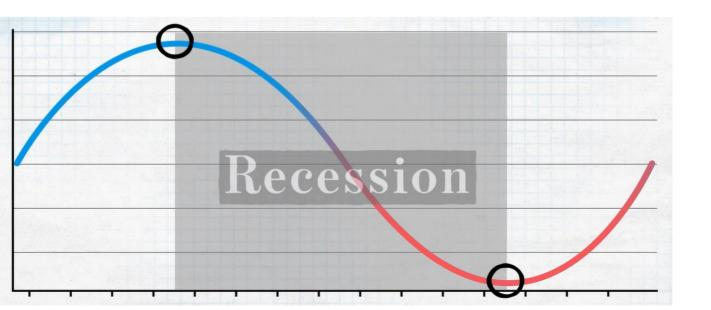
6020 E. Fulton St. · Ada, Michigan 49301 · usafinancial.com · 888.444.0125



Recession

noun /rə'seSH(ə)n/

A decline in economic activity that has spread across the economy and lasts more than a few months.



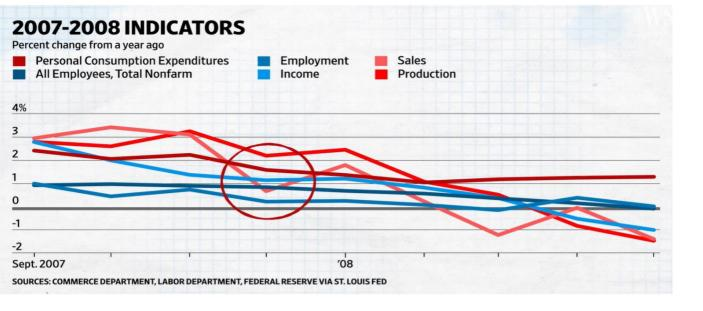
National Bureau of Economic Research & Business Cycle Dating Committee:

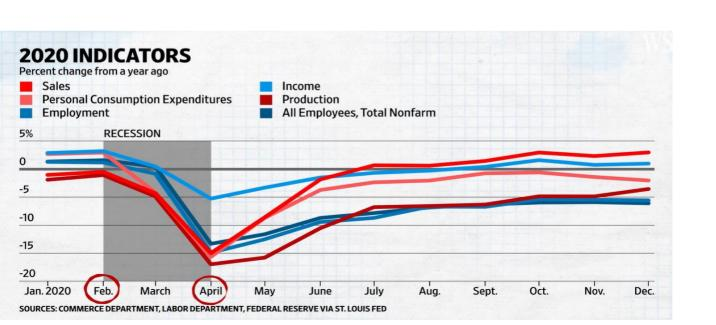
The National Bureau of Economic Research (NBER) was founded in 1920. The National Bureau of Economic Research is governed by a Board of Directors consisting of 51 members from leading North American research universities, economics professional organizations, and the business and labor communities. NBER research is bound by a restriction that the founders imposed: studies may present data and research findings but may not make policy recommendations or make normative statements about policy.

A recession is the period between a peak of economic activity and its subsequent trough, or lowest point. Between trough and peak, the economy is in an expansion. Expansion is the normal state of the economy; most recessions are brief.

The NBER's definition emphasizes that a recession involves a significant decline in economic activity that is spread across the economy and lasts more than a few months.

2023.03.10, National Bureau of Economic Research, "Business Cycle Dating" (nbr.org) 2023.02.13, Wall Street Journal, "How a Little-Known Committee Determines the Start of a Recession".





National Bureau of Economic Research & Business Cycle Dating Committee:

The National Bureau of Economic Research (NBER) was founded in 1920. The National Bureau of Economic Research is governed by a Board of Directors consisting of 51 members from leading North American research universities, economics professional organizations, and the business and labor communities. NBER research is bound by a restriction that the founders imposed: studies may present data and research findings but may not make policy recommendations or make normative statements about policy.

A recession is the period between a peak of economic activity and its subsequent trough, or lowest point. Between trough and peak, the economy is in an expansion. Expansion is the normal state of the economy; most recessions are brief.

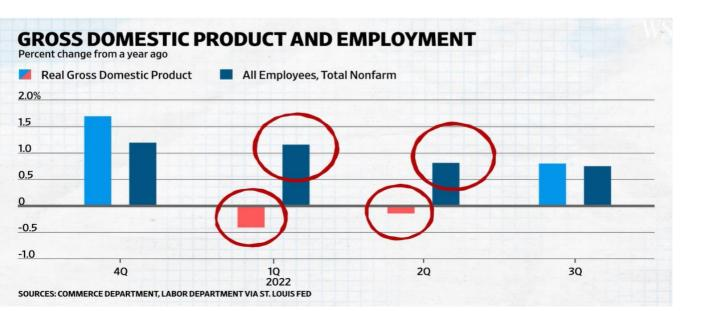
The NBER's definition emphasizes that a recession involves a significant decline in economic activity that is spread across the economy and lasts more than a few months.

2023.03.10, National Bureau of Economic Research, "Business Cycle Dating" (nbr.org) 2023.02.13, Wall Street Journal, "How a Little-Known Committee Determines the Start of a Recession".

Gross Domestic Product

noun /grōs də mestik 'prädəkt/

Total of goods and services produced by a nation.



National Bureau of Economic Research & Business Cycle Dating Committee:

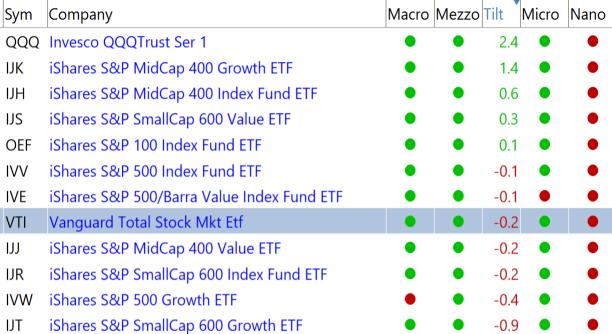
The National Bureau of Economic Research (NBER) was founded in 1920. The National Bureau of Economic Research is governed by a Board of Directors consisting of 51 members from leading North American research universities, economics professional organizations, and the business and labor communities. NBER research is bound by a restriction that the founders imposed: studies may present data and research findings but may not make policy recommendations or make normative statements about policy.

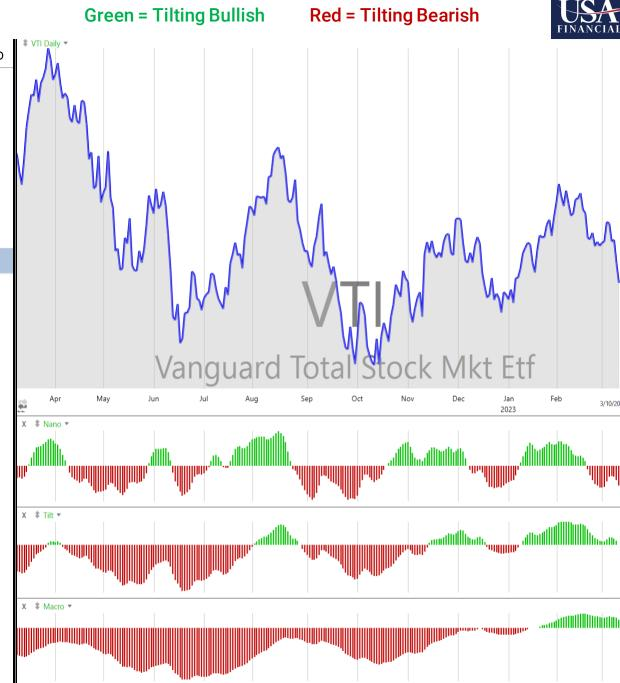
A recession is the period between a peak of economic activity and its subsequent trough, or lowest point. Between trough and peak, the economy is in an expansion. Expansion is the normal state of the economy; most recessions are brief.

The NBER's definition emphasizes that a recession involves a significant decline in economic activity that is spread across the economy and lasts more than a few months.

2023.03.10, National Bureau of Economic Research, "Business Cycle Dating" (nbr.org) 2023.02.13, Wall Street Journal, "How a Little-Known Committee Determines the Start of a Recession".

US Capitalization 1-Year Trend





US Sector 1-Year Trend Red = Tilting Bearish **Green = Tilting Bullish** Macro Mezzo Tilt Micro Nano Sym Company Vanguard Information Tech Etf VIS Vanguard Industrials Etf VAW Vanguard Materials Etf Vanguard Telecomm Srvs Etf Vanguard Consumer Disc Etf -0.4 **ALPS Equal Sector Weight ETF** Vanguard Financials Etf VNQ Vanguard Reit Etf Vanguard Consumer Staples Etf -3.0 Vanguard Energy Etf Vanguard Utilities Etf ALPS Equal Sector Weight ETF Vanguard Health Care Etf X \$ Nano ▼ X \$ Tilt ▼ X \$ Macro ▼

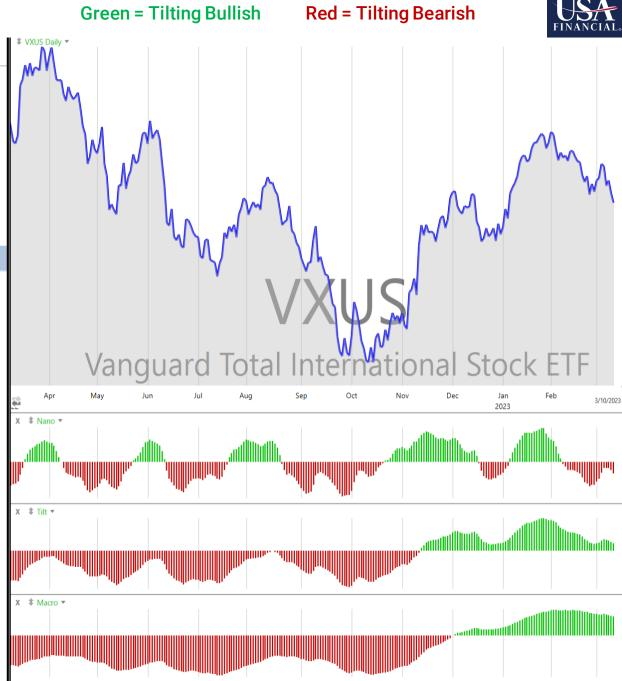
US Bond 1-Year Trend





International Equity 1-Year Trend

Sym	Company	Macro	Mezzo	Tilt	Micro	Nano
EZU	iShares MSCI EMU Index Fund ETF	•	•	6.6		•
EFV	iShares MSCI EAFE Value Index Fund ETF	•	•	5.0	•	•
VGK	Vanguard European Etf	•	•	4.6	•	•
EFA	iShares MSCI EAFE Index Fund ETF	•	•	4.2	•	•
EFG	iShares MSCI EAFE Growth Index Fund ETF	•	•	3.2	•	•
VYMI	Vanguard International High Dividend Yield ETF	•	•	3.0	•	•
VSS	Vanguard FTSE All-World ex-US Small-Cap ETF	•	•	2.6	•	•
VXUS	Vanguard Total International Stock ETF	•	•	2.4	•	•
VPL	Vanguard Pacific Etf	•	•	1.9		•
VIGI	Vanguard International Dividend Appreciation ETF	•	•	0.9		•
VWO	Vanguard Emerging Markets ETF	•	•	-0.3		•
ILF	iShares S&P Latin America 40 Index Fund ETF			-1.0		





SECURITIES

Broker-Dealer & RIA Member FINRA/SIPC **FORMULAS**

Formulaic Trending Asset Management **EXCHANGE**

Turnkey Asset Management Program **INSURANCE SERVICES**

Insurance & Annuity
Distribution

ADVISOR ADVANCEMENT

Consulting, Technology & Multimedia Marketing

6020 E. Fulton St. • Ada, Michigan 49301 • usafinancial.com • 888.444.0125



The strategies and concepts discussed are for educational purposes only and do not represent specific investment, tax, or estate planning advice. Investing carries an inherent element of risk and includes the potential for loss of principal and income. We believe it is in everyone's best interests to consult a tax, legal, or investment professional. Past performance is not indicative of future results, actual results may vary. The views expressed represent the personal opinions of the presenter or featured guests; not necessarily those of USA Financial or its affiliated subsidiaries. Any opinions or forecasting statements are subject to change at any time, and without notice. The information expressed herein is obtained from sources that are believed to be credible, however, their accuracy cannot be guaranteed. All data is created from publicly available information and has not been independently verified by USA Financial. Trademark and copyright protected, USA Financial and Affiliates.

The Trending Report represents a visual ranking of our formulaic trending analysis. Our calculations forge a unique combination of the stochastic oscillator, the relative strength index, the moving average convergence divergence and the elder ray indicator. This is executed over various equity subsets and durations in order to reflect a wide range of sensitivities to the market data collected. This is not an investment product offering and is provided for investor reference and perspective only. Past performance is not indicative of future results and actual results may vary. © USA Financial